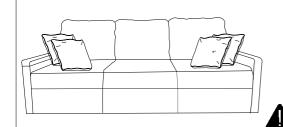


ASSEMBLY INSTRUCTIONS

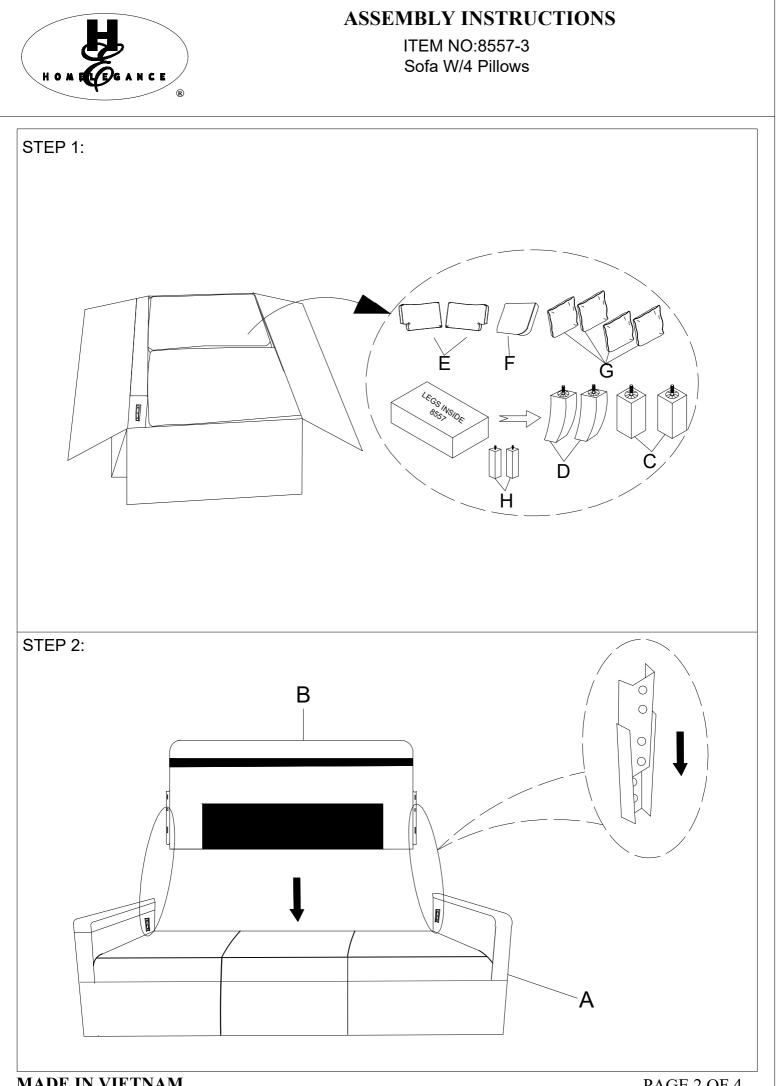
ITEM NO:8557-3 Sofa W/4 Pillows



Thank you for purchasing this product. Please take time to read and follow the instructions below. Check that you have all parts and hardware before assembly. Parts apparently missing are often found in the packing materials. If you do not have all the parts listed, have your dealer contact us and they be sent to you immediately.

It is recommended to install protective pads under all legs and support to avoid damage or scratches when placing furniture on a wood floor or orther hard surface, and to limit Indentation and prevent discoloration if placing on carpet.

	PARTS LIST				HARDWARE LIST			
NO.	DESCRIPTION	DRAWING	QTY	No.	SKETCH	SIZE	QTY	
A		SEAT	1 PC	1		BOLT (Ø5/16"-36 *2-2/16"L)	2 PCS	
				2	I	SPRING WASHER (Ø5/16" ×1.2mmL)	2 PCS	
В		BACK REST	1 PCS	3	\bigcirc	FLAT WASHER (Ø5/16"×19mmL)	2PCS	
C		WOODEN FRONT LEG 6.25"×1.75"×1.75"	2 PCS	4		ALLEN KEY (M4×60mmL)	1 PC	
D		WOODEN REAR LEG 6.25"×2.25"×1.5"	2 PCS					
E		SIDE BACK CUSHION	2 PCS					
F		MIDDLE BACK CUSHION	1 PC					
G		PILLOW 18"×18"×7"	4 PCS					
Н		WOODEN SUPPORT LEGS	2 PCS					

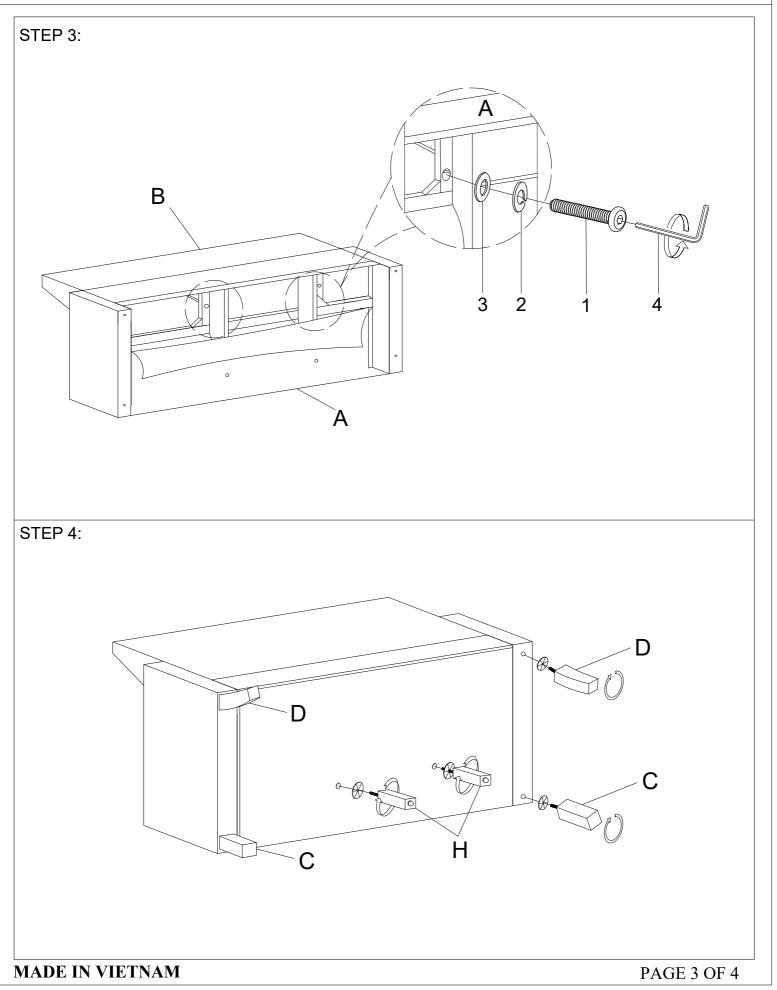


MADE IN VIETNAM



ASSEMBLY INSTRUCTIONS

ITEM NO:8557-3 Sofa W/4 Pillows





ASSEMBLY INSTRUCTIONS

ITEM NO:8557-3 Sofa W/4 Pillows

