# HOMELEGANCE

## **ASSEMBLY INSTRUCTION**

ITEM NO.:9309BK-2 LOVE SEAT

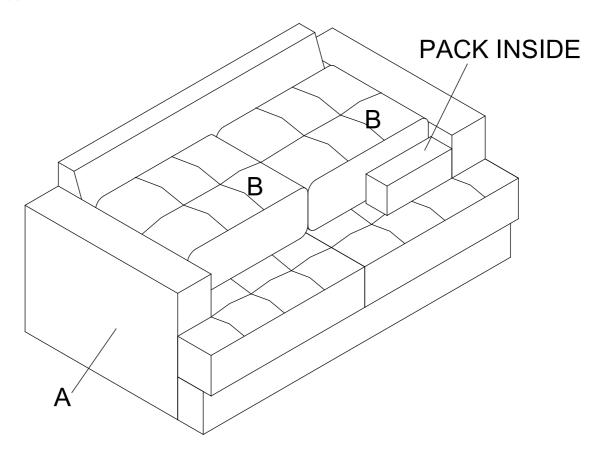


Legs and hardware are stored in box, pleace take out for assembly.

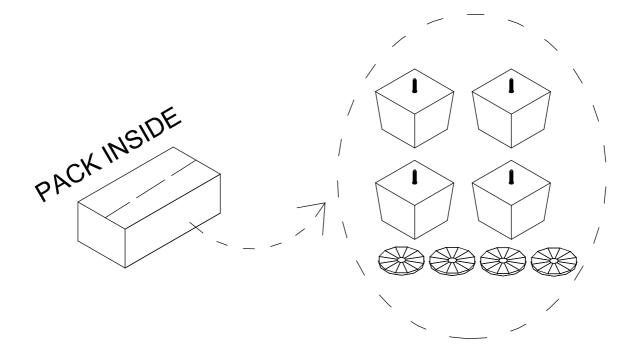
NOTE: Do not use power tools for assembly. Power tools increase the risk of over tightening which lead to splitting or cracking the wood.

NO.	DRAWING	QTY	DESCRIPTION
Α		1	SEAT
В		2	BACK CUSHION
С		4	WOODEN LEG 4-3/4"*4-3/4"*4"
D		4	GASKET

### STEP 1:

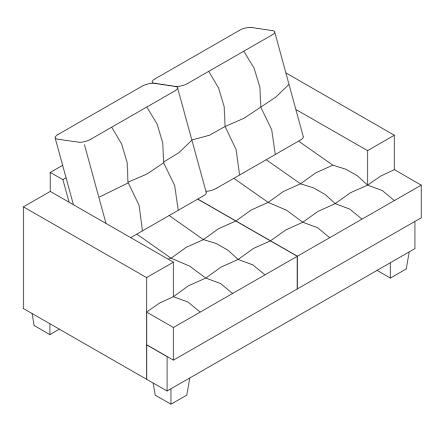


# STEP 2:



# STEP 3: STEP 4: В В 3 OF 4

### STEP 5:



### Care instruction for Leather Gel match furniture:

In order to maintain the original appearance of your Leather Gel match furniture, please follow below simple care procedures:

- Avoid exposing furniture directly to sunlight or heating or heating conditioning outlets. Sunlight and or exposure to heating and air conditioning outlets will fade/damage Leather Gel match.
- Do not place your upholstered furniture too close to windows, radiators, or vents, and be sure to use windows, radiators, or vents.
- Vacuum or wipe with a cloth regularly to remove dust.



For items used on wooden floor, hard surfaces or carpets, it is recommended to install protective pads under all legs and supports to avoid/prevent from damages/scratches and discoloration.