## H O M FUEG A N C E

## **Assembly Instruction**

ITEM NO.:9327 KH-2 LOVE SEAT



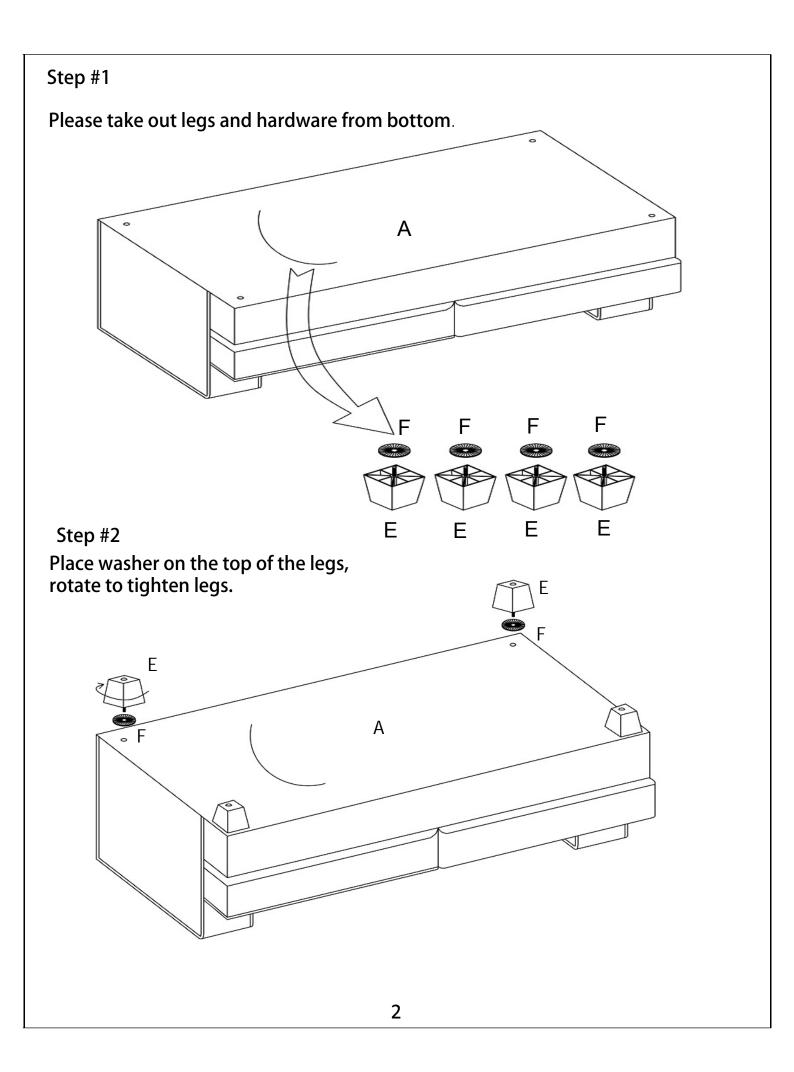
Legs & hardware are stored at the bottom of seat,

please take out the legs and hardware for assembly.

Note: Do not use power tools for assembly. Power tools increase the risk of over tightening which lead to spliting or cracking the wood.

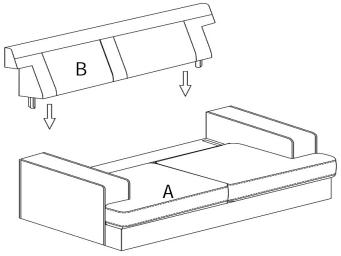
## Component list

No	Drawing	Qty	Description
А		1	SEAT
В		1	BACK REST
С		1	RSF BACK CUSHION
D		1	LSF BACK CUSHION
E		4	PLASTIC LEGS
F		4	PLASTIC WASHER ( ø1.89" )

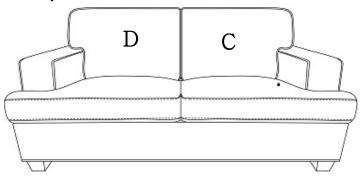


Step #3

Align and insert back rest to the seat.



Step #4 Completed.



## **Care Instruction for Linen-Like Furniture:**

In order to maintain the original appearance of your linen-like Furniture, please follow below simple care procedures:

- Avoid exposing furniture directly to sunlight or heating and air conditioning outlets. Sunlight and or exposure to heating and air conditioning outlets will fade/damage linen-like.
- Vacuum or wipe with a soft cloth to remove dust.



For items use on wooden floor, hard surfaces or carpets, it is recommended to Install protective pads under all legs and supports to avoid/prevent from damages/scratches and discoloration.