ASSEMBLING INSTRUCTIONS

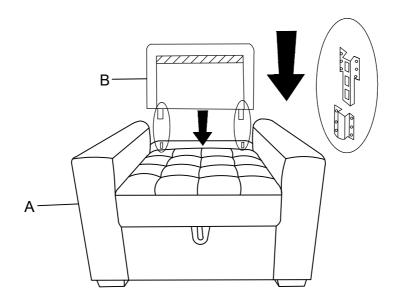
ITEM NO: 9916DG/GY-1 CHAIR WITH PULL OUT OTTOMAN

It is recommended to install protective pads under all legs and supports to avoid damage or scratches when placing furniture on a wood floor or other hard surface, and to limit indentation and prevent discoloration if placing on carpet.

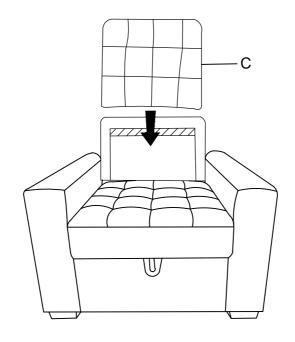
PARTS LIST

NO.	DRAWING	QTY	DESCRIPTION	
Α		1 PC	SEAT	
В		1 PC	BACK REST	
С		1 PC	BACK CUSHION	

STEP 1:



STEP 2:

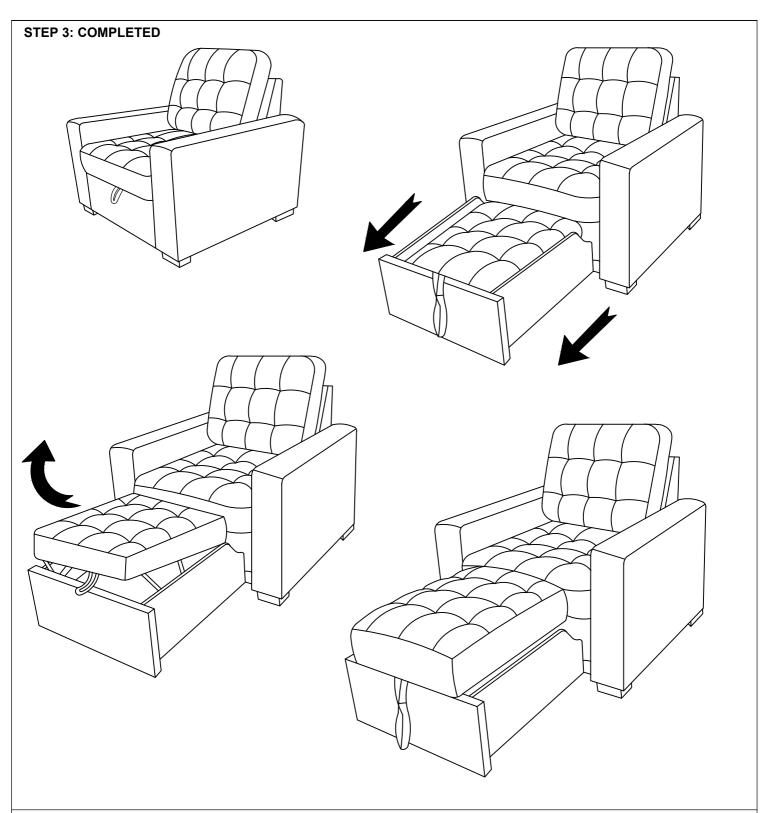


MADE IN VIETNAM Page: 1/2

HOMELEGANCE

ASSEMBLING INSTRUCTIONS

ITEM NO: 9916DG/GY-1 CHAIR WITH PULL OUT OTTOMAN



Care Instruction for Textured Furniture:

In order to maintain the original appearance of your Textured Furniture, please follow below simple care procedures:

- Avoid exposing furniture directly to sunlight or heating and air conditioning outlets. Sunlight and or exposure to heating and air conditioning outlets will fade/damage Textured.
- · Vacuum or wipe with a soft cloth to remove dust.
- Hardware may loosen over time. Periodically check to make sure all connection are tight, Re-tighten if necessary.

A re

For items use on wooden floor, hard surfaces or carpets, it is recommended to Install protective pads under all legs and supports to avoid/prevent from damages/scratches and discoloration.

MADE IN VIETNAM Page: 2/2