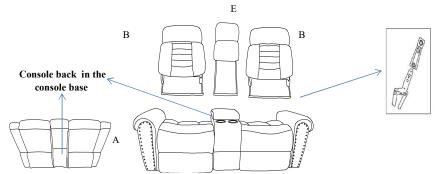


Assembly Instruction DOUBLE RECLINING LOVE SEAT WITH CONSOLE **ITEM NO.: 9901CC-2**

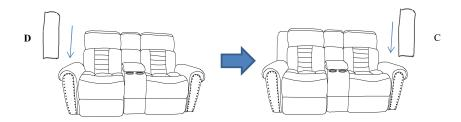
NOTE: Do not use power tools for assembly. Power tools increase the risk of over tightening which leads to splitting or cracking the wood.

NO.	DRAWING	QTY	DESCRIPTION
A		1	SEAT
В		2	BACK REST
С		1	RSF EAR
D		1	LSF EAR
E		1	CONSOLE BACK


Align the female brackets at the back onto the male brackets at the seat, insert back rest to the seat and make sure it is fixed in position securely.



STEP# 2
Insert the RSF ear&the LSF ear into the left and right sides of the back



STEP# 3 Love seat Assembly is completed. Enjoy it!



Care Instruction for AIREHYDE Match Furniture.

In order to maintain the original appearance of your AIREHYDE match furniture, please follow below simple care procedures:

- Avoid exposing furniture directly to sunlight or heating and air conditioning outlets.

 Sunlight and/or exposure to heating and air conditioning outlets will fade/damage AIREHYDE match. Do not place your AIREHYDE match furniture too close to windows,radiators,or vents.
- Vacuum or wipe with a soft brush to remove dust.
- Clean AIREHYDE with professional cleanser.
- Hardware may loosen over time. Periodically check to make sure all connections are tight. Re-tighten if necessary

For items use on wooden floor, hard surfaces or carpets, it is recommended to Install protective pads under all legs and supports to avoid/prevent from damages/scratches and discoloration.