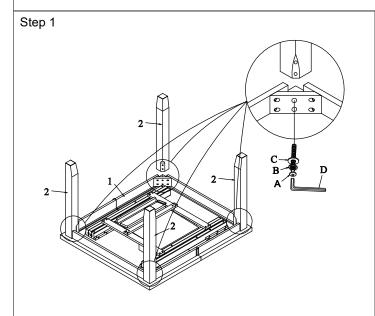


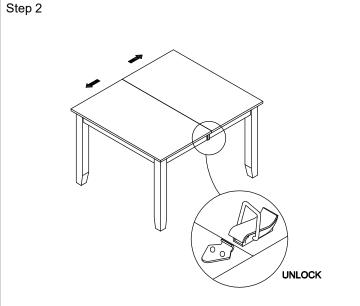
ASSEMBLY INSTRUCTION

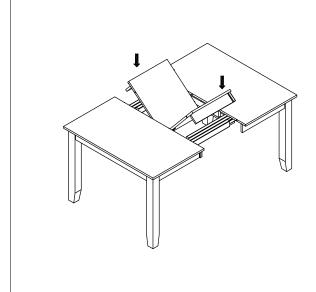
ITEM NO.: 5567GY-72 DINING TABLE

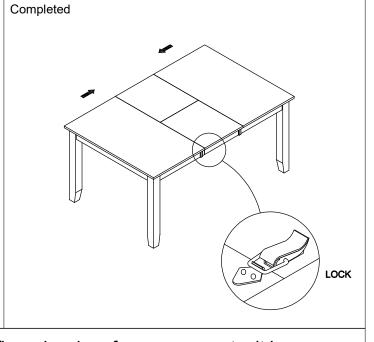
PART LIST				
1	Table Top		1pc	
2	Table Leg		4pcs	

HARDWARE LIST				
Α	(a)—)))))))))))	Bolt Ø5/16" x 3"L	8pcs	
В	©	Lock Washer (Ø5/16")	8pcs	
С		Flat Washer (Ø5/16")	8pcs	
D		Allen Key (4mm)	1pc	











Step 3

For items use on wooden floor, hard surfaces or carpets, it is recommended to Install protective pads under all legs and supports to avoid/prevent from damages/scratches and discoloration.