H O M FLEG A N C E

Assembly Instruction

ITEM NO.:1044DV-5 CHAISE

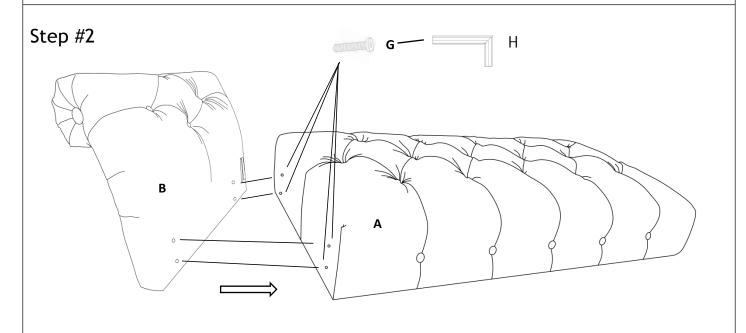


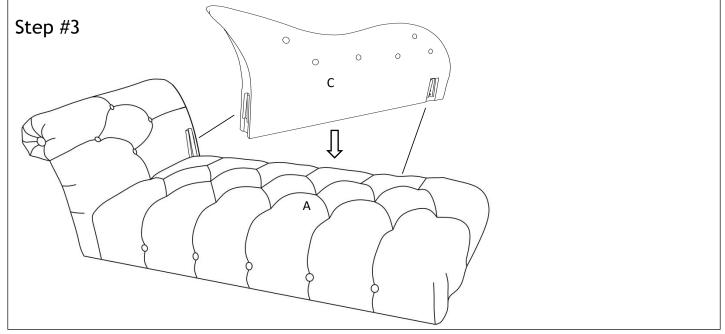
Note: Do not use power tools for assembly. Power tools increase the risk of over tightening which lead to spliting or cracking the wood.

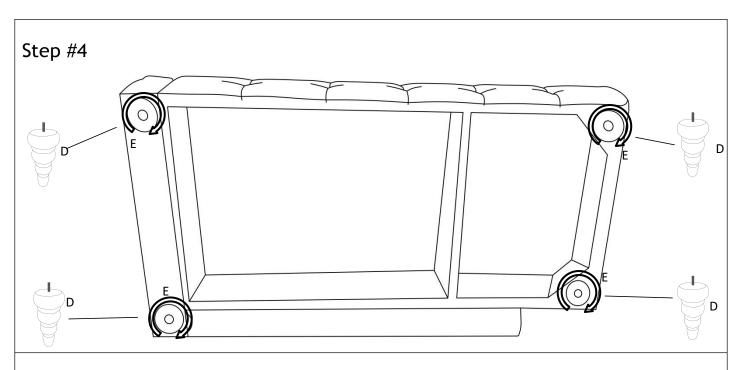
Component list

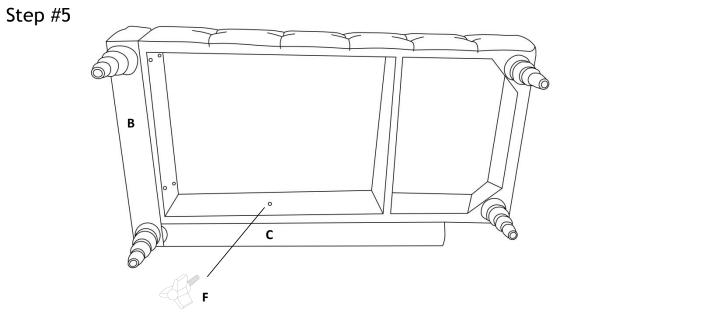
No	Drawing	Qty	Description
А		1	SEAT
В		1	ARM
С		1	BACK REST
D		4	WOODEN LEG (H=7.75")
E	0	4	FLAT WASHER Φ=1.77''
F		1	BOLT ARBOR
G		4	BOLT (M8*60)
Н		1	ALLEN WRENCH

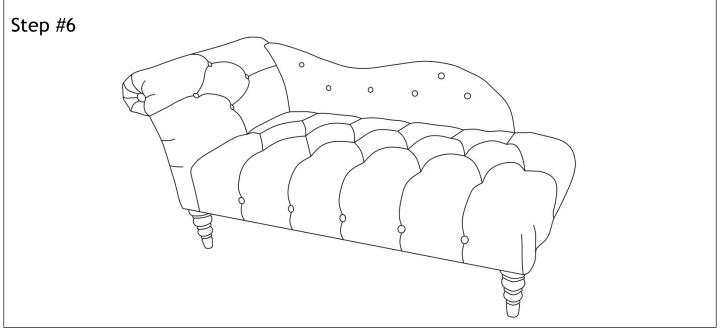
Step #1











Care Instruction for Linen-Like Furniture:

In order to maintain the original appearance of your Linen-Like Furniture, please follow below simple care procedures:

- Avoid exposing furniture directly to sunlight or heating and air conditioning outlets. Sunlight and or exposure to heating and air conditioning outlets will fade/damage Linen-Like.
- Vacuum or wipe with a soft cloth to remove dust.



For items use on wooden floor, hard surfaces or carpets, it is recommended to Install protective pads under all legs and supports to avoid/prevent from damages/scratches and discoloration.