

ASSEMBLY INSTRUCTION

4983BU/DZ/RN-NT DAYBED WITH TRUNDLE

PART LIST:

















E:Back Frame 1PC

2PCS

G:Trundle Long Rail 2PCS

H:Trundle Short Rail 2PCS







J:Wheel 4PCS



K:Slat



L:Spacer (Daybed: 22pcs, Trundle: 20pcs) (Daybed: 21pcs, Trundle: 19pcs



M:Slat Connector **84PCS**



N:Bracket 4PCS

HARDWARE LIST:



1: Bolt 5/16*40mm X 4pcs



5: Bolt 5/16*34mm X 4pcs



2: Bolt 1/4*55mm X 6pcs



6: Nut 5/16 X 8pcs



3: Bolt 1/4*19mm X 22pcs



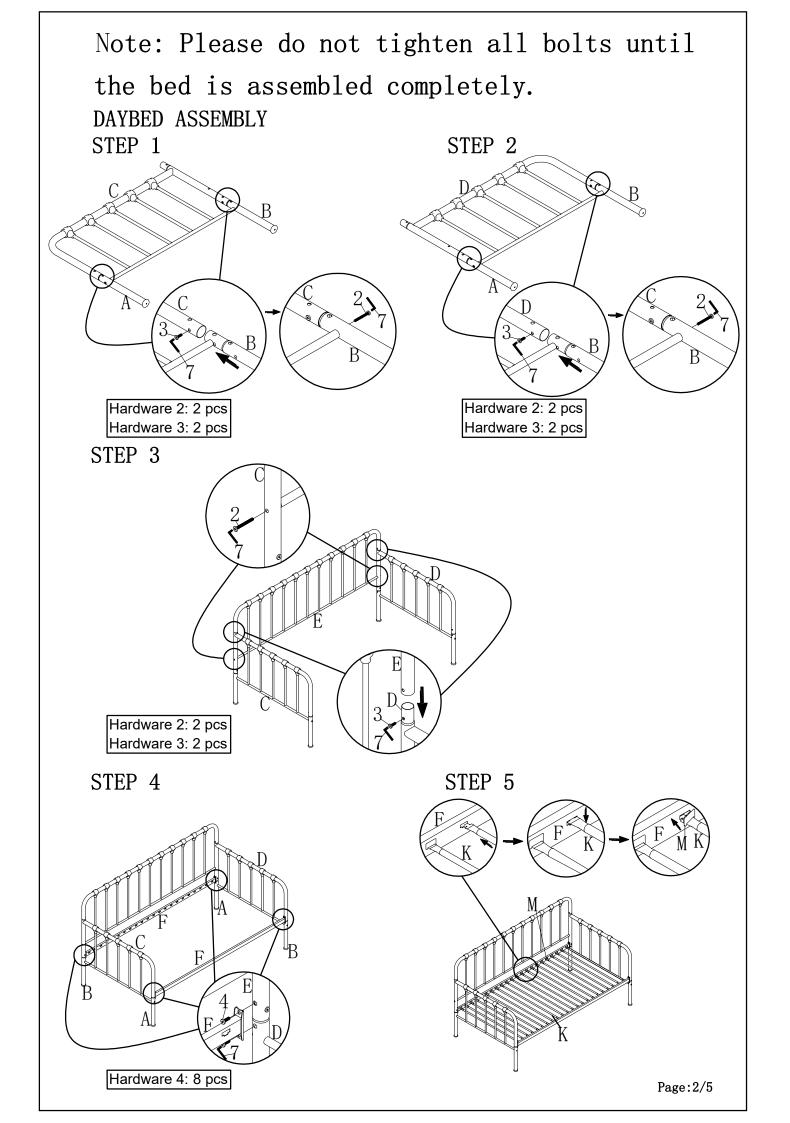
4: Bolt 5/16*19mm X 8pcs





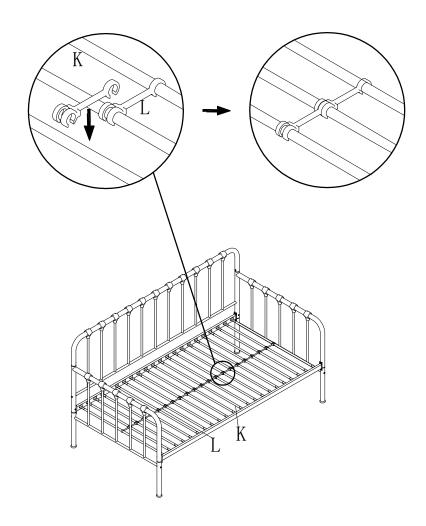
Page:1/5

7: Allen Key X 1pc



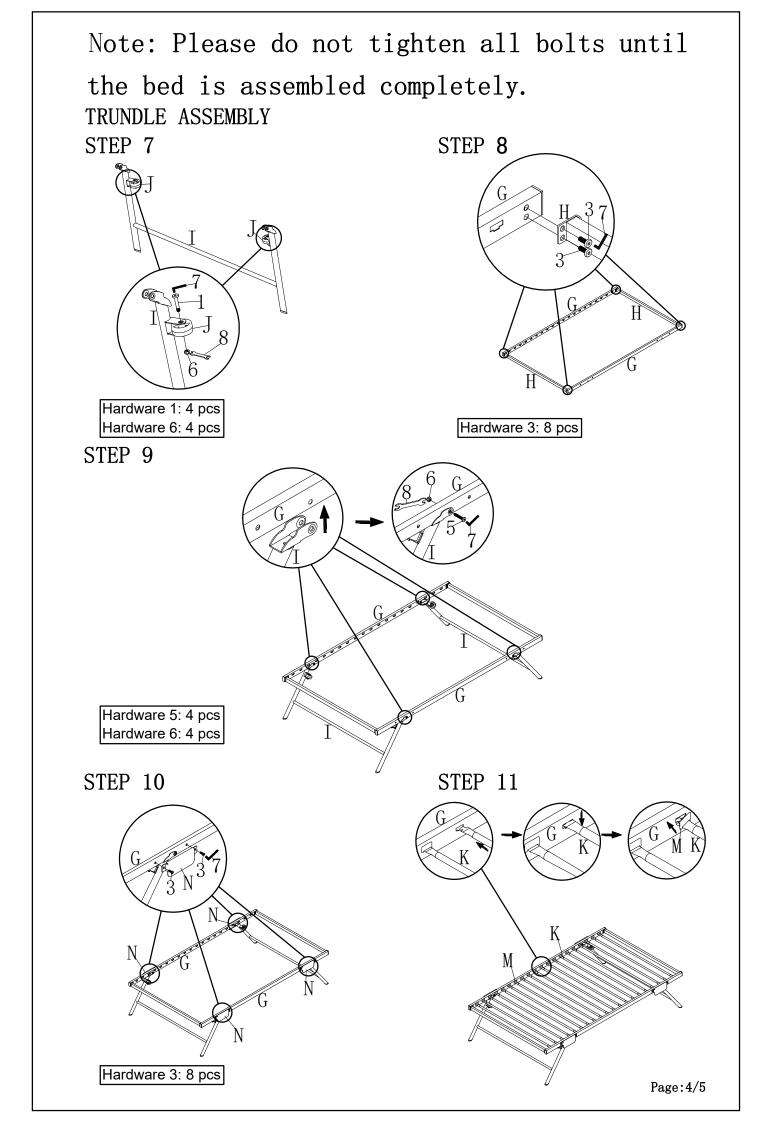
Note: Please do not tighten all bolts until the bed is assembled completely.

STEP 6



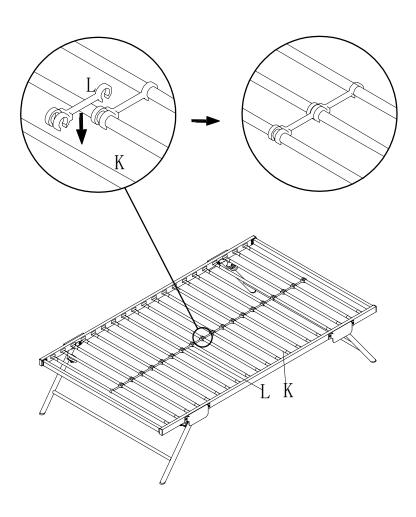
DAYBED COMPLETED





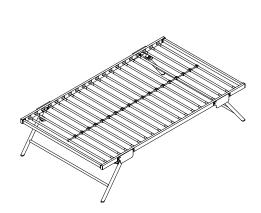
Note: Please do not tighten all bolts until the bed is assembled completely.

STEP 12



TRUNDLE COMPLETED

COMPLETED





For items use on wooden floor, hard surfaces or carpets, it is recommended to Install protective pads under all legs and supports to avoid/prevent from damages/ scratches and discoloration.

Page:5/5